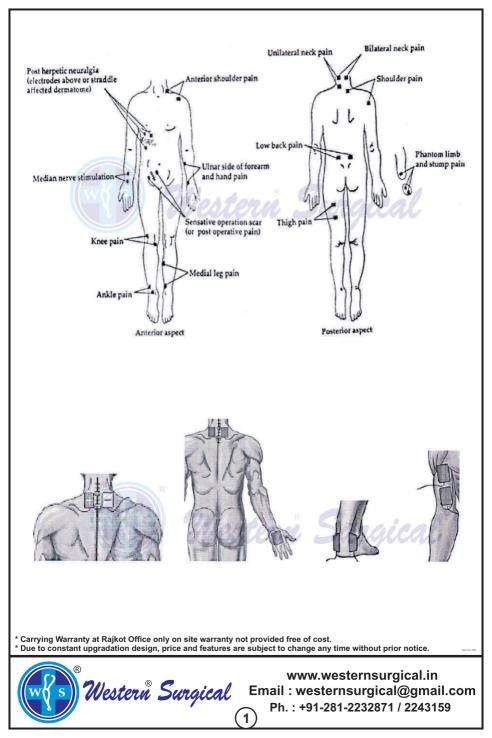


# Four Channel Major Tens USER MANUAL





#### What is it?

It is a form of electrical stimulation with surface electrodes to modulate pain perception.

#### Why do physical therapist use it?

To reduce pain perception To reduce spasticity To reduce nausea and vomiting (cancer patients or post-op)

#### What stages of healing can we use TENS?

- 1. acute stage
- 2. sub-acute
- 3. chronic

#### What conditions would benefit from TENS?

- · Arthritis
- · Osteoarthritis
- · Cervical spondylosis
- · Low back pain Fibrositis / Myofascial pain syndromes
- Tendinitis/Bursitis
- · Carpal Tunnel syndrome Radiculopathy
- · Peripheral nerve injuries Phantom limb pain
- · Post operative pain
- · Spinal cord disorders
- · Pain in the terminally ill Labour pain

#### How does TENS reduce pain perception?

There are 4 theories about the physiological effects of TENS:

- 1. Gate control theory
- 2. Opiate-mediated control theory
- 3. Local vasodilatation of blood vessels in ischemic tissues
- 4. Stimulation of acupuncture points causes a sensory analgesia effect

#### Does TENS increase blood flow or skin temperature?

Western<sup>®</sup> Surgical

It depends on whether muscle activity is induced.

Sensory TENS does not increase blood flow.

Low-frequency TENS applied above the motor threshold significantly increases local cutaneous blood flow.

Skin temperature does not change following sensory or motor stimulation.

\* Carrying Warranty at Rajkot Office only on site warranty not provided free of cost.
\* Due to constant upgradation design, price and features are subject to change any time without prior notice.

www.westernsurgical.in Email : westernsurgical@gmail.com Ph. : +91-281-2232871 / 2243159

### CONTRAINDICATION

- Someone with a pacemaker
- Someone with undiagnosed pain
- Someone with a heart condition
- On head or neck of someone with epilepsy
- · Someone with venous or arterial thrombosis or thrombophlebitis
- Someone with indwelling phrenic nerve or urinary bladder stimulators
- Near operating diathermy device
- Around the head
- On the eyes
- Over mucosal surfaces
- Using electrodes on infected (inflamed) skin
- Electrodes across the chest of a patient with cardiac disease
- Electrodes should not be placed near carotid artery (sinus) in the anterolateral region of the neck. There is a potential risk that stimulation at this sit might cause heart block by exciting the vagus nerve.

### PRECAUTIONS

- Areas of skin irritation, damage or lesions
- Areas with impaired sensation
- Over abdominal, lumbosacral or pelvic regions during pregnancy other than for labor/delivery
- Tissues vulnerable to hemorrhage or hematoma
- Athletes should not be permitted to participate in sports while under the influence of TENS analgesia
- Extreme caution is needed with patients taking narcotic medication or who are known to have hyposensitive areas.
- Incompetent patients may not be able to manage the device and it must be kept out of reach of children.
- For patients with diagnosed malignancies that have been diagnosed as terminal, TENS can be used for pain control with informed consent of the patient. Otherwise, TENS should not be used when malignancies are present.

\* Carrying Warranty at Rajkot Office only on site warranty not provided free of cost. \* Due to constant upgradation design, price and features are subject to change any time without prior notice.

www.westernsurgical.in Email : westernsurgical@gmail.com Bh. : +91-281-2232871 / 2243159

#### FEATURES

- Micro-controller based
- Modes available : Continuous, Burst, FM, PWM
- Four different Frequencies available
- 4 channels, 8 pads to cover a larger area with separate intensity controls
- 4 line LCD display, Feather touch keys
- ABS plastic shockproof body
- · Aesthetic look, compact design, light weight, easy to use
- Treatment time : 0 99 min (Two seven segment display)
- 20 PROGRAMS

Tech specs:

1] Outputs :	4 channels			
2] Frequency :	2, 5, 10, 20, 30, 50, 80, 100, 120, 150 Hz			
3] Modes :	Continuous			
	Burst (7 sec on, 7 sec off)			
	FM (2-5-10-20-30-50-80-100-120-150 Hz)			
	PWM (variable pulse width of 100-300 us)			
4] Waveshape:	Biphasic			
5] Timer :	0-99 min			
6] Intensity :	0-100 Adjustable			
7] Supply :	220-240 VAC, 50/60Hz			
ACCESSORIES				

Pair of cables - 04 pair
Conductive Electrode Pads - 08 Nos.
User's Manual - 01 No.
Carry Pouch - 01 No.
3 pin Mains Cord - 01 No.
Straps - 04 pairs

\* Carrying Warranty at Rajkot Office only on site warranty not provided free of cost.
 \* Due to constant upgradation design, price and features are subject to change any time without prior notice.

Western	Western	Sunaical Er	www.westernsurgical.in Email : westernsurgical@gmail.com
			(4) Ph. : +91-281-2232871 / 2243159

#### **OPERATING INSTRUCTIONS**

- Keep Intensity control at minimum position.
- Turn ON machine with power switch.
- Place electrodes on patient. Use gel for proper contact with skin.

1] Screen display when the unit is turned ON

GALTRON - GEMI

MUMBAI, INDIA

FOUR CHANNEL

TENS

2] Then Press RST key ( make sure the intensity is minimum )

0:00M TREATMENT TIME

CHECK INTENSITY CTRL

PRESS INC KEY

3] Press INC key to adjust the treatment time and then wait for few seconds and the screen will change to : i) Pain relief ii) Fitness, cursor will blink on current selection.

0 : XXM TREATMENT TIME

PAIN-RELIEF FITNESS

Press => to Change

Press ENTER to select

\* Carrying Warranty at Rajkot Office only on site warranty not provided free of cost.
 \* Due to constant upgradation design, price and features are subject to change any time without prior notice.

Western Surgical

www.westernsurgical.in Email : westernsurgical@gmail.com Ph. : +91-281-2232871 / 2243159 4] Press ==> key to change selection from Pain-relief to fitness and vice versa.

5] Press ENTER Key to select the desired function

6] Now display will show respective programs

0 : XXM P<sup>A</sup>XX NEURALGIA Frq: XXX Hz Mode: XXXX Pres INC to Sel Prog

Press STRT to start

7] Press INC key to select desired program and press STRT key to start.

Note : You can change Frequency and Mode any time between the treatment by pressing the → and ENTER keys and then press STRT key again to start the treatment.

\* Carrying Warranty at Rajkot Office only on site warranty not provided free of cost. \* Due to constant upgradation design, price and features are subject to change any time without prior notice.



#### ELECTRODE PLACEMENT

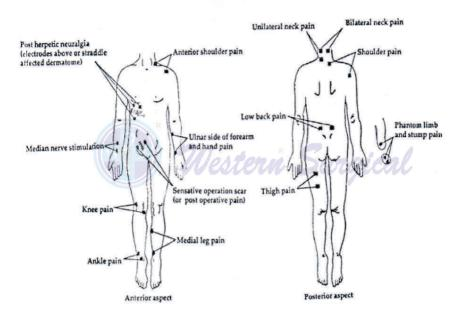


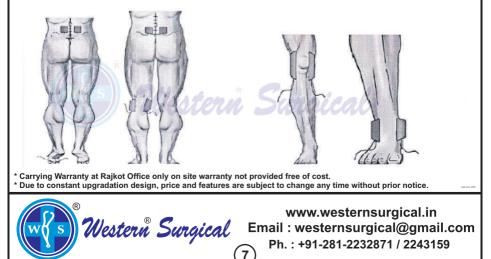
Figure 1.

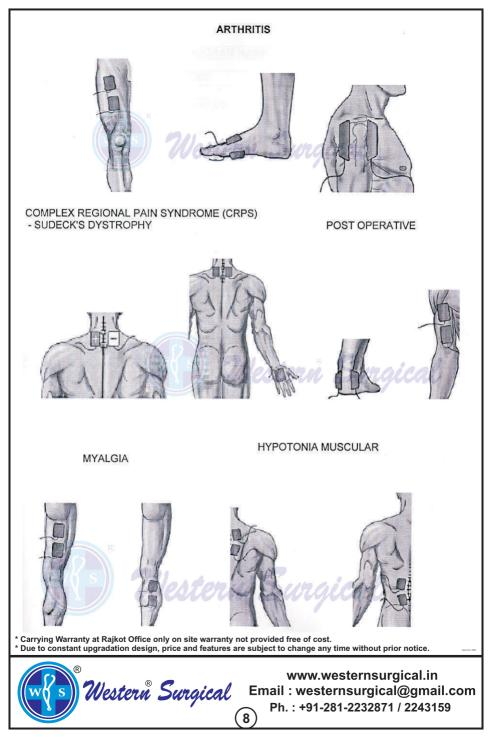
Some examples of electrode placement for various conditions adapted from Thompson J, 1995.

#### ELECTRODE PLACEMENT

Lower Limb

ARTHRITIS





#### TENS TREATMENT GUIDE :

PROGRAM NO.	PROGRAM NAME	REMARKS
0	MANUAL MODE	
1	NEURALGIA	PAIN RELIEF
2	SUDECK'S DYSTROPHY	PAIN RELIEF
3	POST HEPATIC	PAIN RELIEF
4	POST OPERATIVE	PAIN RELIEF
5	MENSTURATION PAIN	PAIN RELIEF
6	OEDEMA	PAIN RELIEF
7	EPICONDYLITIS	PAIN RELIEF
8	SHOULDER PAIN	PAIN RELIEF
9	ACUTE CASE	PAIN RELIEF
10	SHORTENED MUSCLES	PAIN RELIEF
11	STRESS INCONTINENCE	PAIN RELIEF
12	ENDORPHIN PRODUCTION	PAIN RELIEF
13	GATE THEORY	PAIN RELIEF
14	FROZEN SHOULDER	PAIN RELIEF
15	TENSION HEADACHE	PAIN RELIEF
16	MUSCLE TIGHTENING	FITNESS
17	HIP MUSCLE	FITNESS
18	MUSCLE LIFT	FITNESS
19	THIGH MUSCLE	FITNESS
20	BREAST MUSCLE	FITNESS

\* Carrying Warranty at Rajkot Office only on site warranty not provided free of cost. \* Due to constant upgradation design, price and features are subject to change any time without prior notice.

www.westernsurgical.in Email : westernsurgical@gmail.com Ph. : +91-281-2232871 / 2243159

#### 7.3 WARRANTY CERTIFICATE

western surgical product is warranted to be free from electrical and mechanical defects in material and workmanship, under normal use. The western surgical product must not have been moved from the site of original installation. A new or remanufactured part to replace the defective part will be provided without charge for the part itself, through an authorized western surgical service dealer. The replacement part assumes the unused portion of the warranty.

#### WESTERN SURGICAL WILL NOT BE RESPONSIBLE FOR:

- 1. Damage or repairs required as a consequence of faulty installation or application by others.
- 2 Damage or repairs needed as а consequence of anv misapplication. negligent handling. improper servicing. unauthorized alteration, or improper operations.
- 3. Failure to start due to voltage conditions, blown fuses, open circuit breakers or other damages due to the inadequacy or interruption of electrical service.
- Damage as a result of floods, winds, fires, lightning, accidents, corrosive atmosphere, or other conditions beyond the control of western surgical
- 5. Parts not supplied or designated by western surgical.

Date of Installation	Installed By
Model No.	Serial No.
Warranty Period	
Name of Doctor & Address :	

Customer Sign. With Stamps

Marketed By: Western Surgical Sign. With Stamps

No Claim Warranty : 1) Any Defect Througut Power Supply 2) Any Physical Damage

3) Under Warranty Standby Unit Not Provide
 4) Under Warranty When Company Send Parts or Machine we Imidiat send to Buyer.

\* Carrying Warranty at Rajkot Office only on site warranty not provided free of cost.
 \* Due to constant upgradation design, price and features are subject to change any time without prior notice.

Western®	Surgical Er	www.westernsurgical.in nail : westernsurgical@gmail.com
		Ph. : +91-281-2232871 / 2243159
	(10)	Date : 21-4-2016

## **OUR OTHER PRODUCTS RANGE**



200 1993

GONDALIYA - HOSPITAL

R K PAN CENTER

SHREE JAY SAMARK

- X (5000)A

' Carrying Warranty at Rajkot Office only on site warranty not provided free of cost. ' Due to constant upgradation design, price and features are subject to change any time without prior notice

# Western<sup>®</sup> Surgical

#### AN ISO 9001 : 2008 CERTIFIED COMPANY

"Happy Home", 1st Floor, 23, Karanpara, B/h. S.T. Bus Stand, Kanak Road, Rajkot-360 001. Ph. : 0281-2232871/2243159 Mo. : 98250 69069 - 98250 45997 Email : westernsurgical@gmail.com Email : info@westernsurgical.in

\* www.westernsurgical.in '