

ELECTRONIC FARADIC STIMULATOR

USER MANUAL



HOW ELECTRONIC FARADIC WORKS :-

The electronic faradic is an electronic device for the natural treatment of tissue. It can produce proper stimulation to the Biological Active Points" or "Low Resistance Points" underneath the epidermis of the humen body. The flexible pade ure used for stimulating the aforesaid point for 15-20 seconds by an electrical pulses generated by the faradic

WHERE TO USE .

The electronic faradic can be used by anybody at any place It is a household low / high frequency treatment device effective for aching found in shoulders, Numbness found in the peripheral nervous system with the effect of massage. It is also effective for the problem found in blood circulation, relief of tiredness, aching found in mucle and other illness.

THE BENEFITS :-

The benefits of electronic faradic have been firmlyestablished throughout the world in professional rooms. because of the sheer simplicity, they are more portable than a trolley lead of medicines and needles, and the fact that extensive study is not required to control many simple conditions. In hospitals, nursing home physiotherapy departments. In the aanimal world good results are being reported widely, from musculo ligamentous problemes, skin soreness, stress control and improved performence. Most reports received of relife obtained have been for the more common condition such as arthritis. Headache (Including migaine), neck and low back pain, sincitis, hay-fever, asthama, dysmenorrhea, premenstrual tension, stress insomnia, sporting and industrial injuries, constipation diarrhoea, hemorrhoids and irritable bladder, carpal turinel. circulation problems eye problems, cough diabetes. digestive problems, facial neuralgia, bell palsy, fluid retention, gouthangover, hiatus hernia, hiccups, hyperactivity with drowal from tranquilizer addiction, jet log

THEORY

The electronic faradic is an electronic device which produce stimulation to the "biological active points" the treatment application example figure indicates such process should be repeated applied to the various point which need special treat ment

ATTENTION ON APPLICATION :-

no much danger would be caused by electronic faradic. However, Application on the area where the heart lies should be avoided

Those who have the following symptoms should refrain them selves from using the device

- *Infants under three years of age
- * Patients who have a heart ailment
- *. Those who are frequent with epilepsy
- * Women who are pragnant.
- * Those who have a skin disease
- * Those who have allergic symptoms on application-

Instead of giving treatment, the objective of Electronic Faradic lies in giving relief to the pain which a person suffers temporarily and eliminating uneasiness. As for chronic disease, please consult your medical doctor for treatment

Power Source :- Both dry battery & AC 220v. 50 Cycle Rexine Model :- (use 950D Dry cells). Sheet Metal - (Use 9V Battery) 6F-22

TREATMENT METHOD :-

Intreatment application chart 20 catagories are shown for treatment.

The dots in each treatment drawing are main pounts. The treatment time for each treatment point is approximately 15-20 seconds and the treatment time is approximately 10-15 minutes 1-2 times per day until the symptom is reduced or eliminated

For greater comfort, the areas of body where the pads are to be placed should be clean and free fron telcom powder, grease, oils or ointmento. Electronic Faradic is ideally used after bath or shower.

PREPARING THE ELECTRODES (PADS)

Make sure securely connecting the flexible pads to the

*Wet the inner side of flexibla pads with towel to make transmitting function better.

*Fasten the straps around the area to be treated.

A Position the pads under the straps, it is essential that the pads are held firmly agains the skin

USING THE ELECTRONIC FARADIC.

Plug the cord into main (For AC Model)

Insert the electrode cord plugs into the jack of the main unit

Switch on the AC or Battery switch

Switch On the intensity (Min- Mid - Max) switch in clockwise direction and stop the setting with

appropriate stimulation

*Turn the frequency adjustment switch .-

(HI-LO in sheet model)

(Rotary switch in Super Deluxe Model)

to adjust the frequency high or low

As you start the unit frequency lamp blinks at the same frequency as the stimulation.

TROUBLESHOCTING :

If your Electronic Faradic fails consult your dealer Do not attempt to dismentte the equipment.

Before requesting servicing, please read this manual thoroughly and check the following

* Carrying Warranty at Rajkot Office only on site warranty not provided free of cost.

* Due to constant upgradation design, price and features are subject to change any time without prior notice.




www.westernsurgical.in Email : westernsurgical@gmail.com

Ph.: +91-281-2232871 / 2243159

FOR TREATMENT OF

- HIGH BLOOD PRESSURE LOW BLOOD PRESSURE INSOMNIA
- STRESS
 ASTHAMA
 SKIN PROBLEMS
 NAUSEA / MOTION SICKNESS
- GENERAL TONIC SEXUAL VITALITY MENATRUAL PAIN BLOCKED NOSE HEADACHE/MIGRAIN EYE PROBLEMS TOOTHACHE NECK PAIN
- LOWER BACK PAIN SHOUL DER PAIN PAIN IN **HANDS**
- PAIN IN ARMS ELBOW
 PAIN IN LEGS

TREATMENT APPLICATIONS



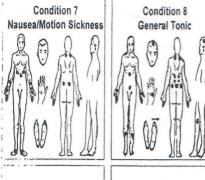
Carrying Warranty at Rajkot Office only on site warranty not provided free of cost. Due to constant upgradation design, price and features are subject to change any time without prior notice.

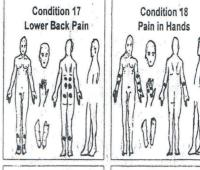


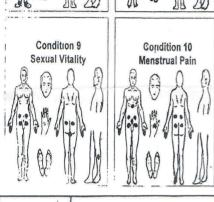
www.westernsurgical.in Email: westernsurgical@gmail.com

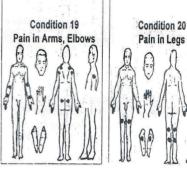
Ph.: +91-281-2232871 / 2243159

EXAMPLES OF TREATMENT APPLICATIONS









Symptom	Where to check action to take	
Reduced	1 Is the battery exhausted?	

stimulation or

no Stimulation

→ Replace the battery 2. Is the Battery correctly

connected? Connect the battery carefully

3. Is the Plug of main line & Jack pins securely connected between cord and pads.

4 Are the pads not clean or greasy?

→ Clean them with wet towel

Skin Reddens Prickly feeling

1. Are the electrodes securely in contact with the skin? 2. Is the treatment time too long?

Note: Use only under the directin of your physician if attending a hospital or clinic

^{*} Carrying Warranty at Rajkot Office only on site warranty not provided free of cost. Due to constant upgradation design, price and features are subject to change any time without prior notice.



www.westernsurgical.in Email: westernsurgical@gmail.com

Ph.: +91-281-2232871 / 2243159

7.3 WARRANTY CERTIFICATE

western surgical product is warranted to be free from electrical and mechanical defects in material and workmanship, under normal use. The western surgical product must not have been moved from the site of original installation. A new or remanufactured part to replace the defective part will be provided without charge for the part itself, through an authorized western surgical service dealer. The replacement part assumes the unused portion of the warranty.

WESTERN SURGICAL WILL NOT BE RESPONSIBLE FOR:

- 1. Damage or repairs required as a consequence of faulty installation or application by others.
- 2 Damage repairs or needed consequence misapplication. negligent handling. improper servicing. unauthorized alteration, or improper operations.
- 3 Failure to start due to voltage conditions, blown fuses, open circuit breakers or other damages due to the inadequacy or interruption of electrical service
- 4 Damage as a result of floods, winds, fires, lightning, accidents, corrosive atmosphere, or other conditions beyond the control of western surgical
- 5. Parts not supplied or designated by western surgical.

Date of Installation	Installed By
Model No.	Serial No.
Warranty Period	
Name of Doctor & Address :	

Customer Sign. With Stamps

Marketed By: Western Surgical Sign. With Stamps

No Claim Warranty:

- 1) Any Defect Throught Power Supply
- 2) Any Physical Damage
- 3) Under Warranty Standby Unit Not Provide
- 4) Under Warranty When Company Send Parts or Machine we Imidiat send to Buyer.
- Carrying Warranty at Rajkot Office only on site warranty not provided free of cost.
- Due to constant upgradation design, price and features are subject to change any time without prior notice.



www.westernsurgical.in Email: westernsurgical@gmail.com

Ph.: +91-281-2232871 / 2243159

Date: 18-5-2015

OUR OTHER PRODUCTS RANGE



* Carrying Warranty at Rajkot Office only on site warranty not provided free of cost.
* Due to constant upgradation design, price and features are subject to change any time without prior notice.

Western Surgical

"Happy Home", 1st Floor, 23, Karanpara, B/h. S.T. Bus Stand, Kanak Road,

Rajkot-360 001. Ph.: 0281-2232871/2243159

Mo.: 98250 69069 - 98250 45997 Email: westernsurgical@gmail.com Email: info@westernsurgical.in

* www.westernsurgical.in *

